IPSC CANADA

Pistol Caliber Carbine

NATIONALS

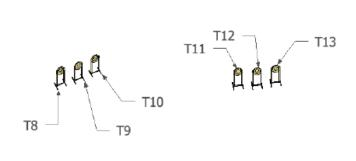
Stage #1 Range 1 Long

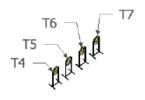
Targets: 20 IPSC Targets

Rounds to be Scored:40

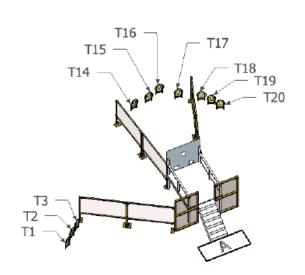
Start Position: In Area "A"

Time Starts: On Audible Signal





5139e 1



Stage #2 Range 1 Short

Targets: 10 IPSC Mini Poppers

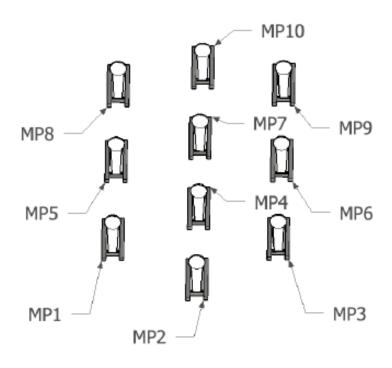
Rounds to be Scored:10

Start Position: In Area "A"

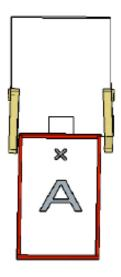
Gun Condition: Gun Loaded , laying flat ,x mark visible

thru trigger Guard

Time Starts: On Audible Signal



Stage 2



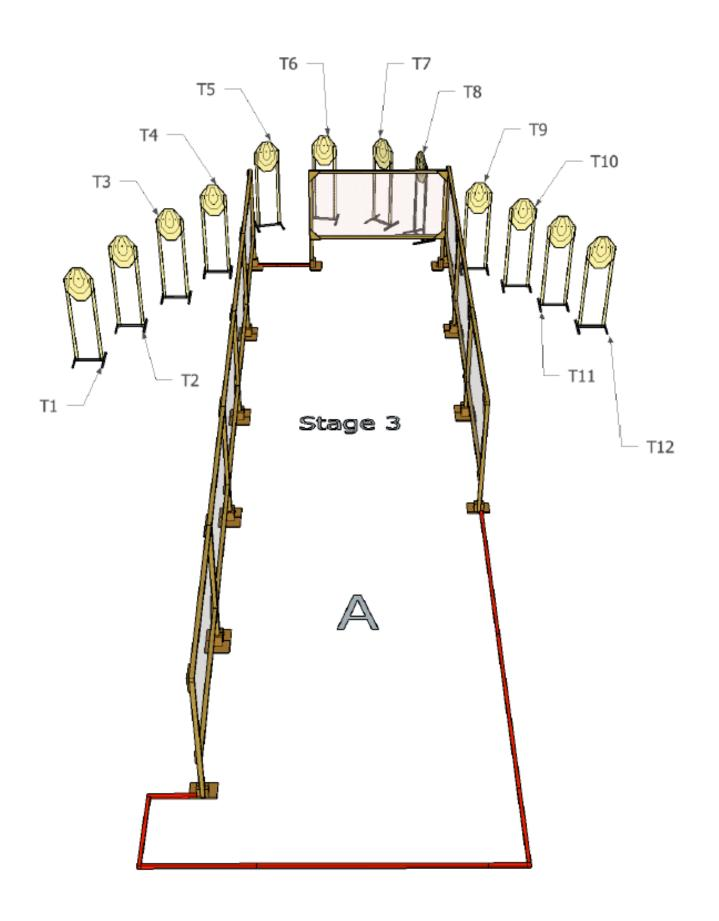
Stage #3 Range 2 Medium

Targets: 12 IPSC Targets

Rounds to be Scored:24

Start Position: In Area "A"

Time Starts: On Audible Signal



Stage #4 Range 2 Short

Targets: 3 IPSC Mini Targets and 3 IPSC Mini Poppers

Rounds to be Scored:9

Start Position: In Area "A"

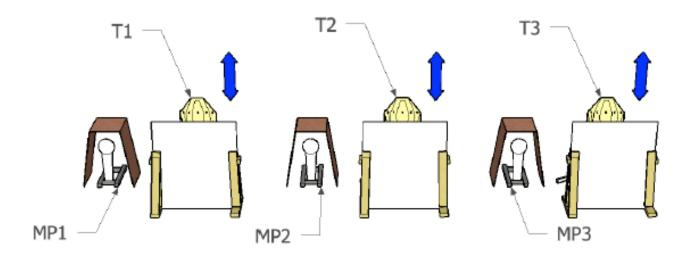
Time Starts: On Audible Signal

Procedure: Upon Signal, engage Targets Note Mini

Popper 1 activates Mini Target 1, Mini Popper 2 activates

Mini Target 2, Mini Popper 3 activates Mini Target 3

All Targets will remain Visible at rest.



Stage 4



Stage #5 Range 3 Medium

Targets: 12 IPSC Targets

Rounds to be Scored:24

Start Position: In Area "A"

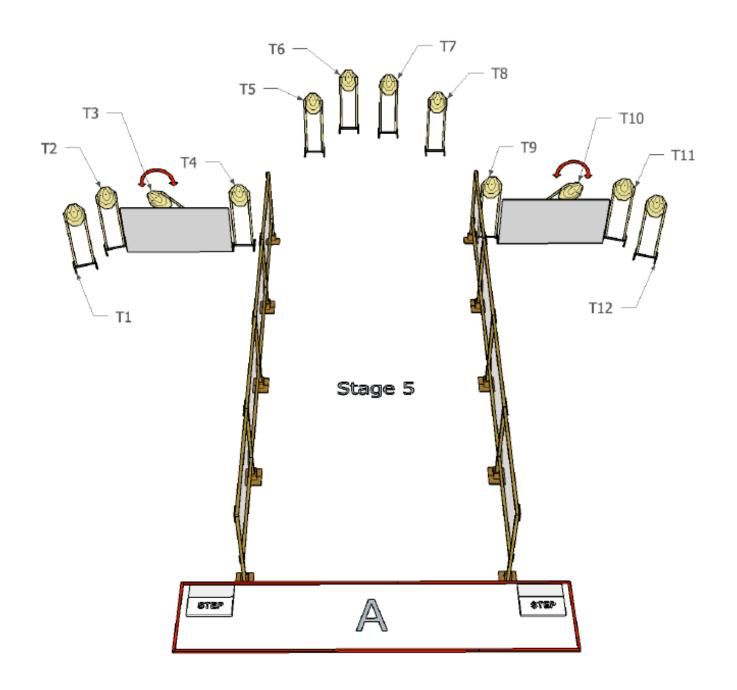
Time Starts: On Audible Signal

Procedure: Upon Signal, engage Targets, Note Right

Stomp pad Activates Target 10 and Left Stomp pad

Activates Target 3

Targets will remain Visible at Rest



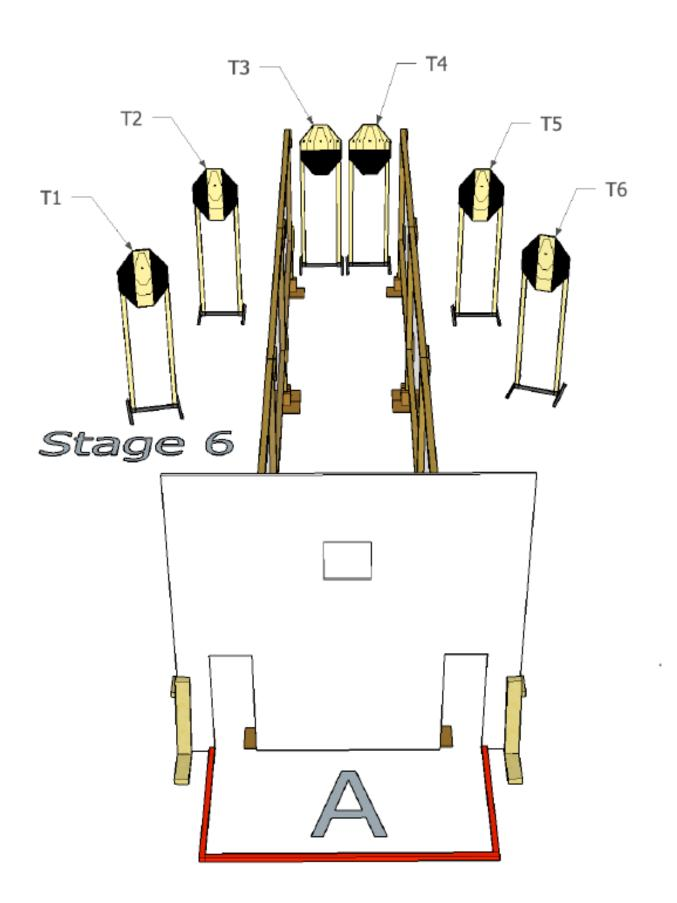
Stage #6 Range 3 Short

Targets: 6 IPSC Targets

Rounds to be Scored:12

Start Position: In Area "A"

Time Starts: On Audible Signal



Stage #7 Range 2 Short

Targets: 3 IPSC Targets and 3 IPSC Poppers

Rounds to be Scored:9

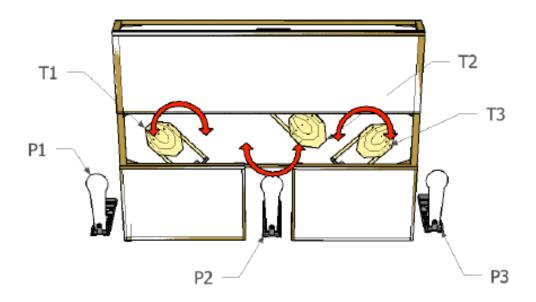
Start Position: In Area "A"

Time Starts: On Audible Signal

Procedure: Upon Signal, engage Targets, Note Popper 2

activates swinging targets 1,2 and 3

Targets will remain Visible at Rest



Stage 7



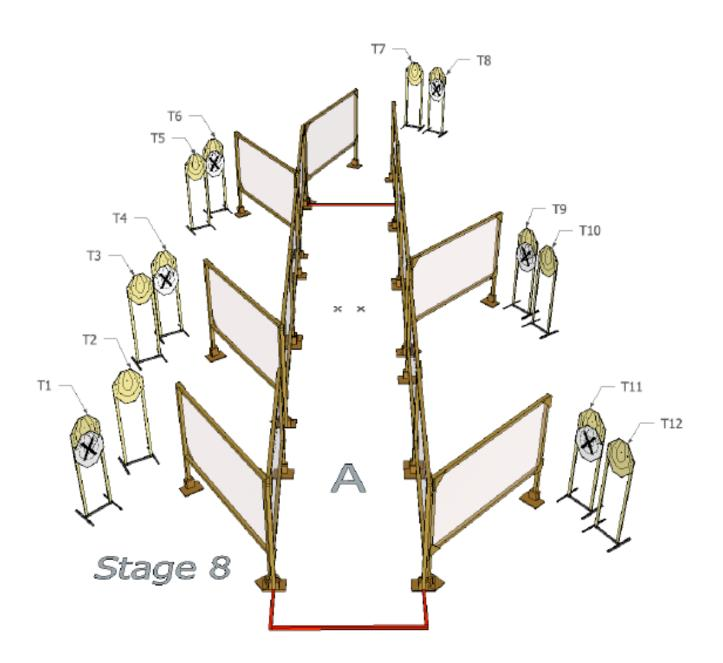
Stage #8 Range 4 Medium

Targets: 12 IPSC Targets

Rounds to be Scored:24

Start Position: In Area "A"

Time Starts: On Audible Signal



Stage #9 Range 5 Medium

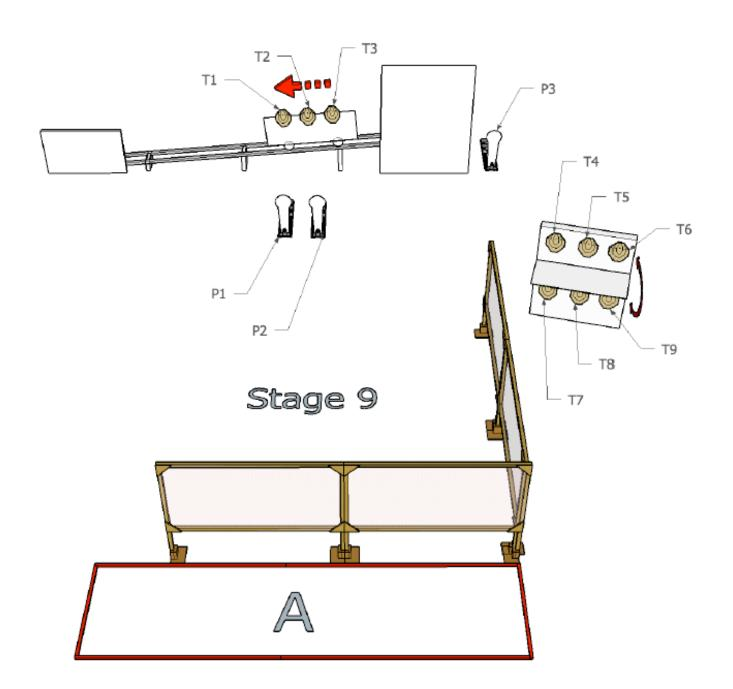
Targets: 9 IPSC Targets and 3 IPSC Poppers

Rounds to be Scored:21

Start Position: In Area "A"

Time Starts: On Audible Signal

Procedure: Upon Signal, engage Targets, Note Popper 3 activates sliding Targets 1,2 and 3 which are disappearing targets, Sliding targets 1,2 and 3 will activate appearing targets 7,8 and 9



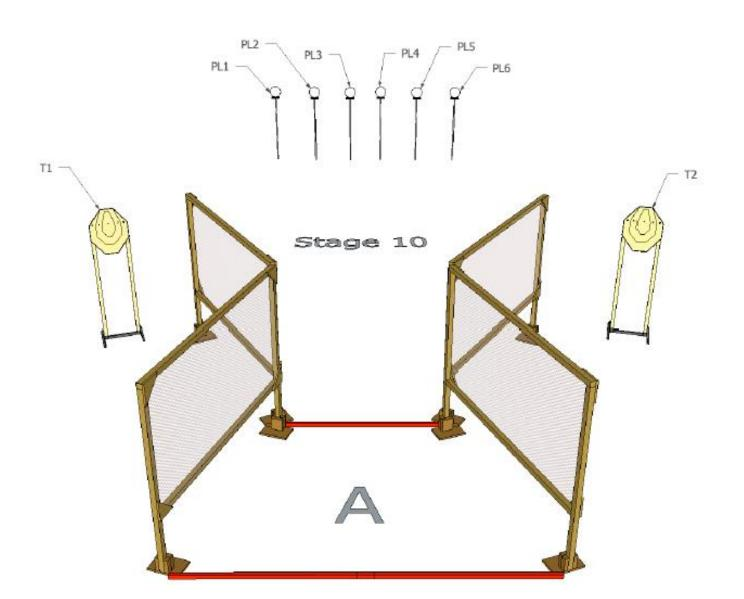
Stage #10 Range 5 Short

Targets: 2 IPSC Targets and 6 IPSC Plates

Rounds to be Scored:10

Start Position: In Area "A"

Time Starts: On Audible Signal



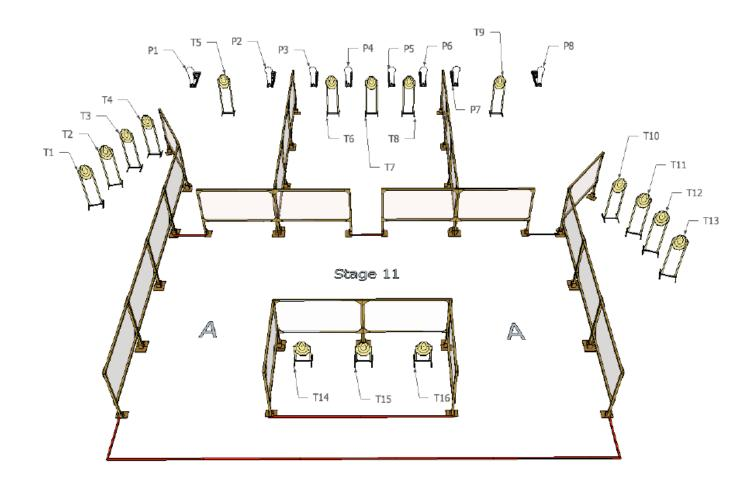
Stage #11 Range 6 Long

Targets: 16 IPSC Targets and 8 IPSC Poppers

Rounds to be Scored:40

Start Position: In Area "A"

Time Starts: On Audible Signal



Stage #12 Range 6 Short

Targets: 12 IPSC Micro Targets

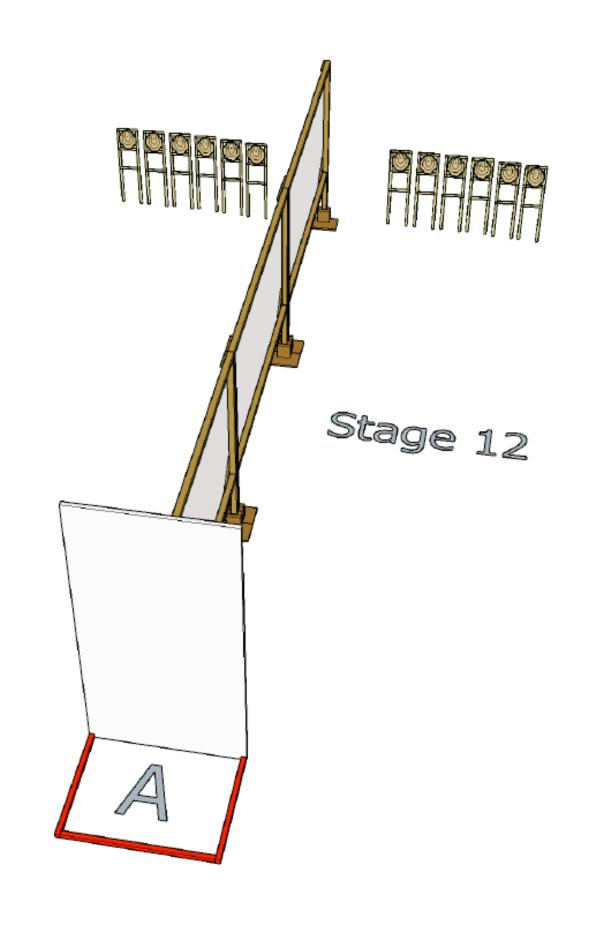
Rounds to be Scored:12

Start Position: In Area "A"

Time Starts: On Audible Signal

Procedure: Upon Signal, engage Targets, best single hit to

score



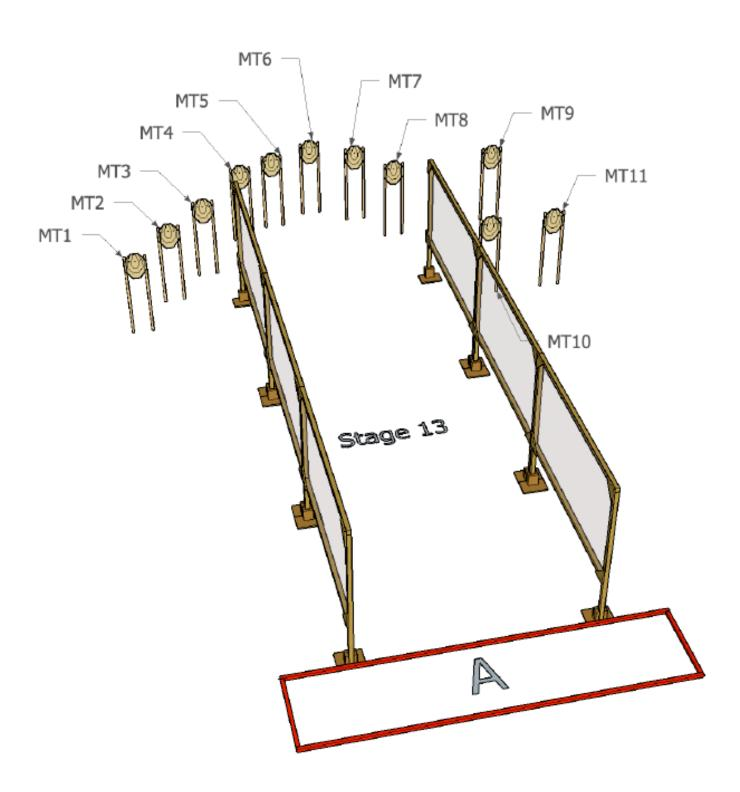
Stage #13 Range 7 Medium

Targets: 10 IPSC Mini Targets

Rounds to be Scored: 20

Start Position: In Area "A"

Time Starts: On Audible Signal



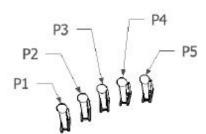
Stage #14 Range 7 Short

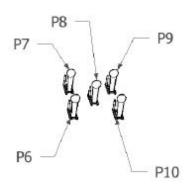
Targets: 10 IPSC Poppers

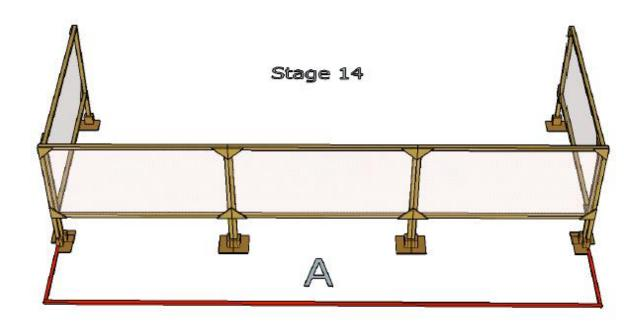
Rounds to be Scored:10

Start Position: In Area "A"

Time Starts: On Audible Signal







Stage #15 Range 8 Short

Targets: 3 IPSC Targets and 4 IPSC Poppers

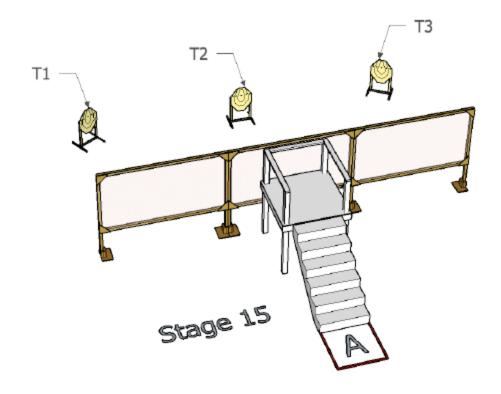
Rounds to be Scored:10

Start Position: In Area "A"

Time Starts: On Audible Signal







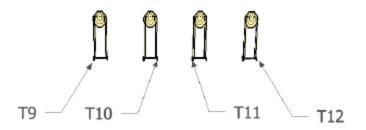
Stage #16 Range 8 Medium

Targets: 12 IPSC Targets

Rounds to be Scored:24

Start Position: In Area "A"

Time Starts: On Audible Signal



STAGE 16



